

Meal Menu choices

As previously mentioned, we would be gradually be moving away from Scopay and over to Arbor. From January 2025 you will now be able to book and pay for your child/ren's meals on Arbor.

Please see below instructions on how to do this via the parent portal and the parent app

On the Parent Portal

From the main Parent Portal page, click Quick Actions and select Meals.



You'll be taken to the *Meal Choices* page, where you will be presented with a list of Meals that have available menus to choose from. You can see past meals by using the Academic Year drop-down menu.

Click on a meal.

Meal Choices



You can then see the *Meal Choices* page:

- You can see your child's meal account balance at the top if this balance is negative it will be highlighted in red.
- You can top up the balance via card payment using the **Top up** account button. You can see more about topping up here: <u>Topping up the</u>
 meal account

On the page you can see all future dates you can select a meal for:

- Deadline passed the deadline your school has set to make a meal choice
 has passed and cannot be edited by you. Your child's teacher can amend their
 choice while taking the register, or you can contact your school if you'd like to
 change what meal your child is going to have.
- School holiday no choices available. Your school has set this day as a non-school day. Please contact your school (please do not contact Arbor) if this is incorrect.
- No choices made click to select the meal your child will have.
- **Meal Choice** you've set a meal choice already, but you can click it to change your choice.



When choosing a meal, click on the day. In the slide over, you'll see when the deadline for making your choice is.

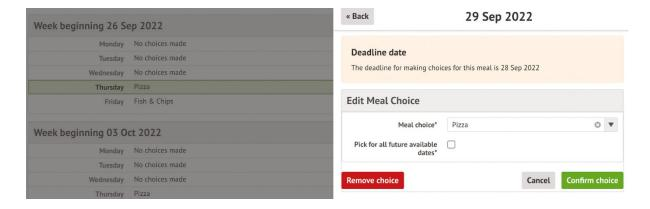
You can also select your Meal Choice, and whether to apply this to all future dates. For example if you select Pizza and your school has Pizza as an option every Wednesday and Friday, their choice for every upcoming Wednesday and Friday will be automatically set to be Pizza.



22 Sep 2022

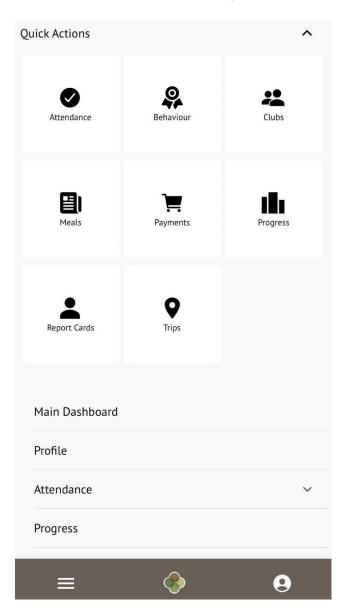
Deadline date The deadline for making choices for this meal is 21 Sep 2022, 23:40 Add Meal Choice Meal choice* Pizza Pick for all future available dates* Cancel Confirm choice

To edit or remove a meal choice that has already made, click on the day to open the edit slide over. Update the meal choice, or click **Remove choice** to delete the choice and revert it to **No choices made**.



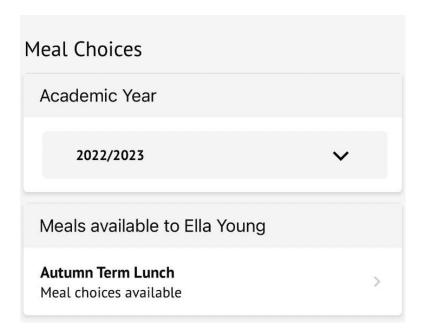
On the Parent App

Click the three lines to access your main menu, then click on Meals.



You'll be taken to the *Meal Choices* page, where you will be presented with a list of Meals that have available menus to choose from. You can see past meals by using the Academic Year drop-down menu.

Click on a meal.



You can then see the *Meal Choices* page:

- You can see your child's meal account balance at the top if this balance is negative it will be highlighted in red.
- You can top up the balance via card payment using the **Top up** account button. You can see more about topping up here: <u>Topping up the</u>
 meal account

On the page you can see all future dates you can select a meal for:

- **Deadline passed** the deadline your school has set to make a meal choice has passed and cannot be edited by you. Your child's teacher can amend their choice while taking the register, or you can contact your school if you'd like to change what meal your child is going to have.
- **School holiday no choices available**. Your school has set this day as a non-school day. Please contact your school (please do not contact Arbor) if this is incorrect.
- **No choices made** click to select the meal your child will have.
- **Meal Choice** you've set a meal choice already, but you can click it to change your choice.

When choosing a meal, click on the day. In the slide over, you'll see when the deadline for making your choice is.

You can also select your Meal Choice, and whether to apply this to all future dates. For example if you select Pizza and your school has Pizza as an option every

Wednesday and Friday, their choice for every upcoming Wednesday and Friday will be automatically set to be Pizza.

To edit or remove a meal choice that has already made, click on the day to open the edit slide over. Update the meal choice, or click **Remove choice** to delete the choice and revert it to **No choices made**.

